#### United Way's 211 – Annual Report 2022 United Way of Pickens County Supplement





#### Pickens 211 Traffic Overview





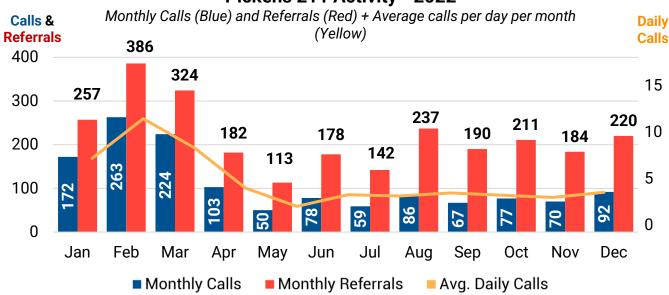
Total Referrals 2,624

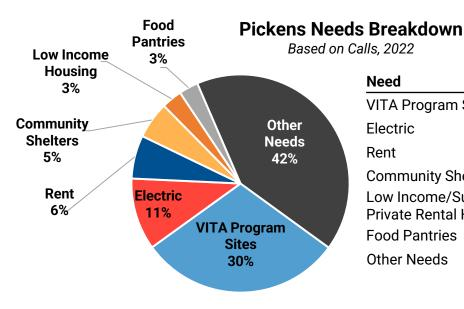


Website Visits 168,485\*\* +45%\*

#### Pickens 211 Activity - 2022

-5%\*





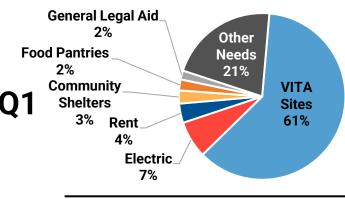
Need	Calls	Referrals	Change*
VITA Program Sites	524	517	17,367%
Electric	186	566	-29%
Rent	112	307	-54%
Community Shelters	95	135	67%
Low Income/Subsidized Private Rental Housing	53	89	36%
Food Pantries	50	127	-17%
Other Needs	723	883	

United Way of Pickens County Supplement

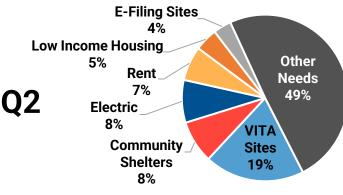




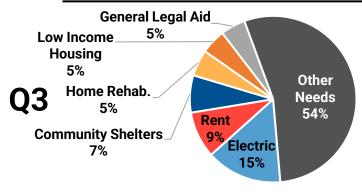
# Pickens Quarterly Needs Overview



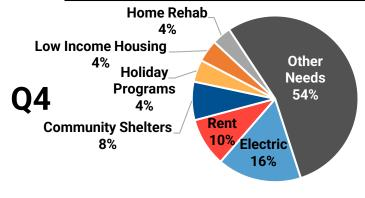
Need	Calls	Change*
VITA Program Sites	459	22,850%
Electric	54	-44%
Rent	28	-65%
Community Shelters	19	171%
Food Pantries	16	0%
General Legal Aid	13	117%
Other Needs	160	



Need	Calls	Change*
VITA Program Sites	61	6,000%
Community Shelters	26	86%
Electric	26	0%
Rent	21	-55%
Low Income/Subsidized Private Rental Housing	14	75%
Online Tax Preparation/E- Filing Sites	11	120%
Other Needs	155	



Need	Calls	Change*
Electric	49	-37%
Rent	30	-53%
Community Shelters	24	41%
Home Rehabilitation	17	183%
General Legal Aid	16	60%
Low Income/Subsidized Private Rental Housing	16	46%
Other Needs	180	



Need	Calls	Change*
Electric	57	-5%
Rent	33	-37%
Community Shelters	26	37%
Holiday Programs	15	50%
Low Income/Subsidized Private Rental Housing	15	25%
Home Rehabilitation	13	30%
Other Needs	189	

# United Way's 211 – Annual Report 2022 United Way of Pickens County Supplement





# Pickens Top 30 Needs - 2022



\* Compared to calls in 2021

Need	Calls	Referrals	Change*
VITA Program Sites	524	517	17,367%
Electric Service Payment	186	566	-29%
Assistance			
Rent Payment Assistance	112	307	-54%
Community Shelters	95	135	67%
Low Income/Subsidized Private	53	89	36%
Rental Housing			
Food Pantries	50	127	-17%
General Legal Aid	50	51	79%
Home Rehabilitation Programs	48	103	23%
Water Service Payment Assistance	30	79	15%
Transitional Housing/Shelter	25	42	25%
Public Housing	21	20	-46%
Housing Search and Information	18	29	-61%
Aging and Disability Resource Centers	17	15	-29%
Landlord/Tenant Assistance	17	17	55%
Holiday Programs	16	33	60%
Rental Deposit Assistance	14	0	180%
Tax Information	14	15	250%
Mortgage Payment Assistance	13	26	-24%
Online Tax Preparation/E-Filing Sites	13	13	160%
Dental Care	11	20	-62%
Medical Equipment/Supplies	11	20	38%
Mental Health Evaluation	11	19	1,000%
Homeless Motel Vouchers	10	0	-50%
Advocacy	9	11	125%
Gas Service Payment Assistance	9	25	-31%
General Clothing Provision	9	18	80%
Outpatient Mental Health Facilities	9	15	50%
Food Stamps/SNAP	8	8	-39%
Heating Fuel Payment Assistance	8	15	14%
Home Delivered Meals	8	14	0%

United Way of Pickens County Supplement

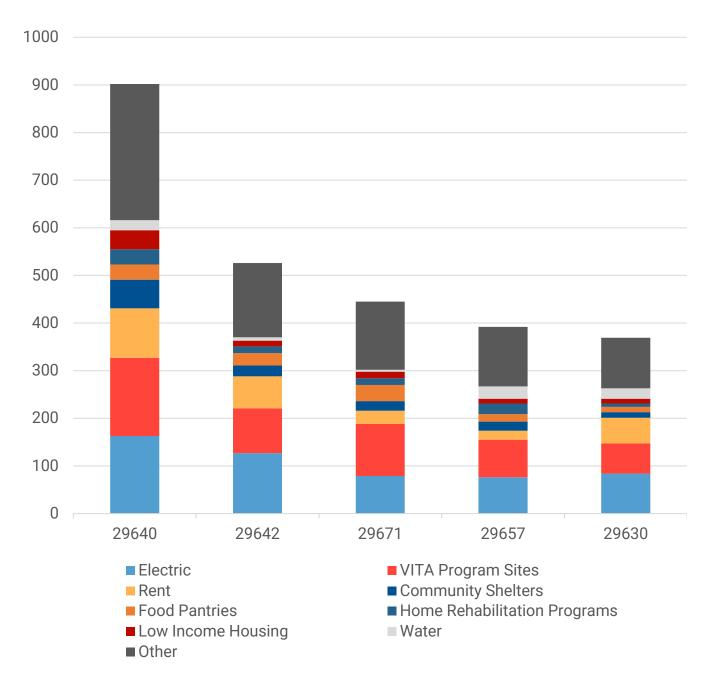




# Pickens Zip Code Needs Breakdown (top 5 providers)

Zip Code	Electric	VITA Program Sites	Rent	Community Shelters	Food Pantries	Home Rehabilitation Programs	Low Income/Subsidized Private Rental Housing	Water	Other	Grand Total*
29640	163	164	104	60	32	32	40	21	286	902
29642	127	94	67	23	26	14	12	7	156	526
29671	79	109	28	20	34	14	14	4	143	445
29657	76	79	19	19	16	22	10	26	125	392
29630	84	63	54	12	11	7	10	22	106	369

<sup>\*</sup>Grand Total Need Count is **not** a representation of total calls in a given a zip code, but it refers to the number of needs identified on a call. Multiple needs can be identified on a single call.



#### United Way's 211 - Annual Report 2022 United Way of Pickens County Supplement

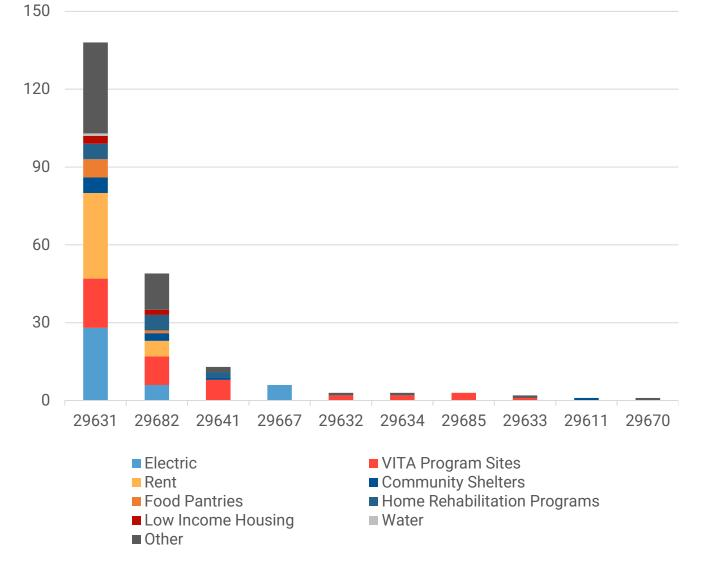




# Pickens Zip Code Needs Breakdown (continued: remaining zip codes)

Zip Code	Electric	VITA Program Sites	Rent	Community Shelters	Food Pantries	Home Rehabilitation Programs	Low Income/Subsidized Private Rental Housing	Water	Other	Grand Total*
29631	28	19	33	6	7	6	3	1	35	138
29682	6	11	6	3	1	6	2	0	14	49
29641	0	8	0	1	0	2	0	0	2	13
29667	6	0	0	0	0	0	0	0	0	6
29632	0	2	0	0	0	0	0	0	1	3
29634	0	2	0	0	0	0	0	0	1	3
29685	0	3	0	0	0	0	0	0	0	3
29633	0	1	0	0	0	0	0	0	1	2
29611	0	0	0	1	0	0	0	0	0	1
29670	0	0	0	0	0	0	0	0	1	1

<sup>\*</sup>Grand Total Need Count is **not** a representation of total calls in a given a zip code, but it refers to the number of needs identified on a call. Multiple needs can be identified on a single call.



United Way of Pickens County Supplement





# Pickens Top Providers - 2022



\* Values represent agency site/program subtotals. The full agency referral count (directly above) includes these subtotals.

Providers VITA Programs 461  2022 VITA Scheduling Information - Pickens County 2022 VITA Scheduling Information - Greenville VITA Coalition 2023 VITA Scheduling Information - Pickens County VITA - Fairfield County Library  SHARE Community Action  Referrals 453* 453*  453*  1*
2022 VITA Scheduling Information - Pickens County 2022 VITA Scheduling Information - Greenville VITA Coalition 2023 VITA Scheduling Information - Pickens County 4* VITA - Fairfield County Library  SHARE Community Action 300
2022 VITA Scheduling Information - Greenville VITA Coalition 2023 VITA Scheduling Information - Pickens County VITA - Fairfield County Library  SHARE Community Action  3*  3*  1*
Coalition 2023 VITA Scheduling Information - Pickens County 4* VITA - Fairfield County Library  SHARE Community Action 300
Coalition 2023 VITA Scheduling Information - Pickens County 4* VITA - Fairfield County Library 1* SHARE Community Action 300
VITA - Fairfield County Library1*SHARE Community Action300
SHARE Community Action 300
•
SHARE Community Action - Pickens Office 298*
SHARE Community Action 2*
The Salvation Army of Pickens County 283
United Christian Ministries 248
Holy Cross Catholic Church - Catholic Outreach 132
UHC-United Housing Connections 119
Clemson Community Care 75
South Carolina Legal Services 73
South Carolina Legal Services 39*
South Carolina Legal Services - Greenville Office 33*
South Carolina Legal Services - Legal Aid Telephone 1*
Intake Service
Miracle Hill Ministries 64
Pickens Presbyterian Church 51
Easley Housing Authority 49
The Dream Center of Pickens County 46
The Dream Center of Pickens County 19*
The Dream Center of Pickens County - Opportunity
Village
The Dream Center Of Pickens County - Santa
Shoppe
Rebuild Upstate 41
MyFreeTaxes 37
SC Stay Plus Rental and Utility Assistance Program 33
AARP - Tax-Aide Site Locator 32
5 Point Church Food Pantry 28
South Carolina Appalachian Council of
Governments Area Agency on Aging
South Carolina Regional Housing Authority No. 1 26
Anderson County Rural Development, USDA 26
SC Homeowner Rescue Program 25
UHC-Family Promise of Pickens County 24
Community Long Term Care - Greenville County 21

United Way of Pickens County Supplement





# Traffic by City/Town - 2022



City Name	Calls	Referrals	Change*
Easley	659	1325	17%
Pickens	226	410	50%
Liberty	193	358	56%
Central	165	344	96%
Clemson	71	130	54%
Six Mile	20	46	18%
Sunset	3	3	-50%
Norris	2	6	-75%
Greenville	1	1	0%
Pendleton	1	1	100%

\* Compared to calls in 2021

The  $\infty$  symbol indicates that there were no calls to 211 from the city/town in 2021.

City name is converted from caller ZIP Code in most cases.

#### United Way's 211 – Annual Report 2022 United Way of Pickens County Supplement

Gender

Islander

Native Hawaiian or Other Pacific



% of Respondents

0.1%



### Pickens 211 Caller Demographics – 2022

About half of 211 callers opt in to answer a short demographic survey. The data below is from Pickens callers who opted into the survey. It does not include data from callers who opted out. The "% of Respondents" number is based on the total number of callers who replied to the specific question (Gender, Race, etc.).

Many demographic trends in the Pickens area match statewide data. 211 callers in 2022 were mostly female. African Americans were over-represented in 211 data compared to the Pickens population (21% of callers compared to 7% of the population). 31% of callers were in a household with children.

Calls

1

remaie	017	76%
Male	199	24%
Race/Ethnicity	Calls	% of Respondents
•		
White	532	72%
Black/African American	157	21%
Hispanic or Latino	20	3%
Two or More Races	12	2%
Asian	5	1%
American Indian or Alaska Native	4	0.5%
Race/Ethnicity Not Listed	3	0.4%

Household Composition	Calls	% of Respondents
Single Female	285	37%
Couple without children	126	17%
Single Female with Children	124	16%
Single Male	114	15%
Couple with children	81	11%
Grandparent with children	23	3%
Single Male with Children	6	1%

United Way of Pickens County Supplement





### Pickens 211 Caller Demographics - 2022

In 2022, 81% of callers completed a high school education or higher, falling somewhat below the census average of about 86% for graduates over the age of 25 in the Pickens area.

Most callers' education was at the High School/GED level, and 37% had completed at least some college.

In 2022, 97% of callers indicated their income fell below the area median household income of about \$53,188 for the Pickens area (as outlined by 2021 census data).

Income Brackets	Calls	% of Respondents
\$1-\$14,999	205	29%
\$15,000-\$24,999	162	23%
No Income	143	20%
\$25,000-\$34,999	105	15%
\$35,000-\$49,999	61	9%
\$50,000-\$74,999	24	3%
\$75,000-\$99,999	1	0.1%

<b>Employment Status</b>	Calls	% of Respondents
Employed - Full Time	214	28%
Unemployed	193	25%
Disabled	170	22%
Retired	121	16%
Employed - Part-time	60	7%
Employed - Other	8	1%
Self-Employed	3	0.4%

Education	Calls	% of Respondents
GED/Highschool	286	44%
Some college	158	25%
Less than GED/High School	125	19%
Bachelor's degree or higher	44	7%
Associate's degree	33	5%